



UTS: HEALTH

Medication adherence and predictive factors in patients with cardiovascular disease in Sydney, Australia

PhD Student: Ali Al-Ganmi Principle supervisor: Professor. Lin Perry Co-supervisor: Dr. Leila Gholizadeh Co-researcher: Abdulelah Alotaibi

UTS CRICOS PROVIDER CODE: 00099F

health.uts.edu.au

The significance of medication adherence



⇐ Cardiovascular disease remains the major cause of death worldwide (Lozana et al., 2012).

= In Australia, there were 19.077 deaths from CVD in 2016. (Australian Bureau of Statistics, 2016).

rightarrow Poor adherence to cardiac medications is linked to increased morbidity, hospitalisation and mortality (National Heart Foundation of Australia, 2011; Laba et al., 2013).


 \Rightarrow Adherence to medication presents a major challenge and non-adherence rates in Australia range from 14% to 43% (WHO, 2003; McKenzie et al., 2015).

Rationale for performing the study



- Medication adherence of people with CVD poses important behavioural health problems world-wide.
- $\circ~$ There are few medication adherence studies for patients with CVD.
- Evidence is lacking of which factors influence adherence in patients with CVD in Australia.
- Identifying specific factors at specific points in disease progression offers potential to improve medication adherence for cardiac patients.

Research aims



\diamond Research Aim

• To evaluate adherence to cardiac medications and associated factors in patients with CVD.

♦ Specific Objectives

- Identify and compare the levels of cardiac medication adherence.
- Examine the relationships between level of medication adherence and potential behavioural factors.
- Identify predictive factors for medication adherence in patients with CVD.



Design

rightarrow Cross-sectional survey.

Study setting

♣ Tertiary referral hospital in Sydney, Australia:

✤In-patient cardiology ward,

Out-patient cardiac rehabilitation centre



☐ <u>Recruitment</u>

- Under the supervision of the clinical nurse consultant for cardiac rehabilitation and the clinical pharmacist for the cardiac ward.
- Eligible consecutive cohorts of patients who expressed interest in the project were referred to the researcher.


Data collection methods

- Socio-Demographic and Health Data Sheet.
- Assessment tools included:
- Medication Adherence Questionnaire (MAQ)
- ➤ Adherence to Refills and Medications Scale (ARMS).
- Belief about Medicine Questionnaire (BMQ).
- Medication Adherence Self-Efficacy Scale-Revised (MASES-R).
- Medication Specific Social Support (MSSS).



□ <u>Sample size determination:</u>

- Level of power (β) = 80%, α = 0.05 (two sided) (Ma, et al., 2014)
- * Around 125 patients/month were admitted to the cardiac ward
 * 18% uptake of referrals to the cardiac rehabilitation centre
 * ≈ 50% of eligible patients might participate.
 * 120 respondents for valid statistical analysis.



♦ Sample approach: Consecutive sampling

Inclusion criteria	Exclusion criteria				
All cardiac rehabilitation and cardiac ward patients who:	All cardiac rehabilitation and cardiac ward patients who:				
 18 years of age or older. diagnosed with cardiac disease. currently taking at least one cardio- protective medication. having primary responsibility for taking their own medications. Read, speak and understand English 	 blind, deaf or unable to consent. Patients newly diagnosed with cardiac disease and without a history of taking cardiac medication. 				

Findings



Characteristics of participants

- n=120 patients (60% response rate):
 n = 89 cardiac ward; n = 31 cardiac rehabilitation.
 mean (SD) age 66.6 (SD=11.9); 69.9 (11.5) years, respectively.
- Cardiac rehabilitation participants were more often:
- ✤ Married, in a relationship/ co-habiting (P < 0.03).
- Better education (P < 0.01).
- * Less likely to remember the names of all their cardiac medications (P < 0.04).


Findings Cont....!





- Using the Medication Adherence Questionnaire (MAQ) (Morisky, Green, & Levine, 1986).
- Overall 37.5% of both cardiac groups had medium/low cardiac medication adherence.
- Cardiac rehabilitation participants reported lower levels of adherence to their cardiac medications (p = 0.001).





Medication Adherence

Level of medication. Adherence (MAQ)	Total n (%) n=120	Cardiac Rehab. n (%) n= 31	Cardiac Ward n (%) n= 89	Chi- Square Test	df	P- value
High	75 (62.5%)	18 (58.1%)	57 (64.0%)	20	1	0.001.4
Medium/Low	45 (37.5%)	13 (41.9%)	32 (36.0%)	28	1	0.001*

Findings Cont....!



Adherence Factors

- Both patients' group responses demonstrated factors significantly associated with participants' level of medication adherence (MAQ)
- Moderate-strong positive correlations which explained 45%, 15% and 11% of patients' adherence to cardiac medications:
- The ability to refill medications (self-management+ refill)
- Medication adherence self-efficacy (confidence)
- Beliefs about medications (necessity, concern, overuse, harm)


Findings Cont....!



\diamondMedication Adherence Factors

Predictors	1	2	3	4	5
1. ARMS	-				
2. MASESR	.516**	-			
3. BaMQ	.425**	0.385**	-		
4. MSSS	044	203*	037	-	
5. MAQ	.676**	.392**	.335**	036	1

Cont.....!



\diamond Predictors of cardiac medication adherence


- ♦ Patient responses demonstrated two significant predictor of cardiac medication adherence:
- Patients with a greater ability to refill cardiac medications were more likely to report better medication adherence p < 0.001.
- Patients with a greater belief about the necessity, less concern overuse and harm to take cardiac medications were more likely to report better medication adherence too p = 0.041

Findings



$\diamond \mathsf{Predictors}$ of cardiac medication adherence

				Cox and				95% C.I. EXP(B)	
Predictors	Odds ratio B	Standard Error S.E.	Wald	Snell R square	df	Sig.	Odds ratio Exp(B)	Lower	Upper
ARMS	771	.170	20.520	.396	1	0.001*	.463	.332	.646
BaMQ	.133	.065	4.178		1	0.041*	1.142	1.005	1.298
Constant	30.220	6.990	18.689		1	.000			




1. 1/3 of both groups had medium/low medication adherence.

2. Cardiac rehab. patients reported lower levels of cardiac medications adherence.

International Nursing Research Conference 2018

Summary

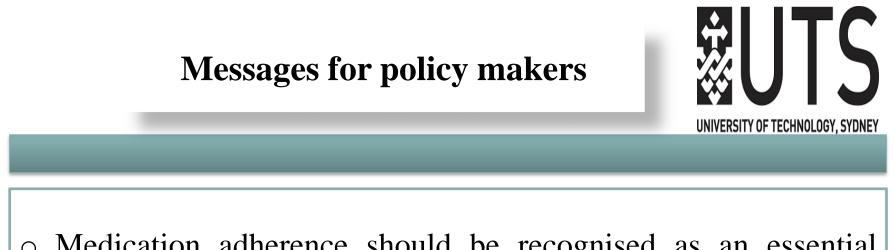


Factors Influencing Cardiac Medication Adherence

- 1. The ability to refill cardiac medications
- 2. Medication adherence self-efficacy
- 3. Beliefs about medications


Factors Predicting Cardiac Medication Adherence

- 1. The ability to refill cardiac medications
- 2. Beliefs about the necessity, concern, general harm and overuse of cardiac medications.



- Medication adherence should be recognised as an essential focus throughout the cardiac patient journey, with measures established to support this as a priority.
- Prioritise medication adherence education and counselling for cardiac patients in all hospital settings.
- Reinforce the importance of medication adherence during cardiac rehabilitation and in routine follow up visits.
- Establish medication adherence intervention plans for patients in cardiac care settings.

Messages for policy makers



- Greater attention to the role of cardiac nurses in assessing patients' cardiac medication self-management.
- Clinical nurses and pharmacists need to build trust with their cardiac patients in order to be able to address belief-related adherence barriers.
- An effective care provider-patient relationship may be important component to build an encouraging environment to achieve treatment goals.
- Tailoring educational interventions to target patients' beliefs about cardiac medication may be an effective approach to improve patients' beliefs.

16/04/2018

Conclusion



- Strategies are urgently required to improve the unacceptable levels of medication adherence.
- Strategies should be tailored to factors that deter timely medication refill and which are linked to more negative beliefs about medication adherence.
- Cardiac nurses and pharmacists can enhance their roles in assessing and improving patients' ARMS and their beliefs about cardiac medications which, in turn, should improve patients' medication adherence and outcomes.

References



- Australian Bureau of Statistics. (2016). Australia's leading causes of death, 2016. 3303.0- causes of death, Australia, 2016. Retrieved from Retrieved from <u>http://www.abs.gov.au/ausstats/abs@.nsf/Lookup/by%20Subject/3303.0~2016~Main%20Features~Australia's%20leading%20c</u> auses%20of%20death,%202016~3.
- Fernandez, S., Chaplin, W., Schoenthaler, A., & Ogedegbe, G. (2008). Revision and validation of the medication adherence self-efficacy scale (MASES) in hypertensive African Americans. *Journal of Behavioral Medicine*, *31*(6), 453-462. doi:10.1007/s10865-008-9170-7
- Horne, R., Weinman, J., & Hankins, M. (1999). THE BELIEFS ABOUT MEDICINES QUESTIONNAIRE: THE DEVELOPMENT AND EVALUATION OF A NEW METHOD FOR ASSESSING THE COGNITIVE REPRESENTATION OF MEDICATION. *Psychology & Health*, *14*(1), 1.
- Kripalani, S., Risser, J., Gatti, M. E., & Jacobson, T. A. (2009). Development and evaluation of the Adherence to Refills and Medications Scale (ARMS) among low-literacy patients with chronic disease. *Value In Health: The Journal Of The International Society For Pharmacoeconomics And Outcomes Research*, *12*(1), 118-123. doi:10.1111/j.1524-4733.2008.00400.x
- Laba T.-L., Bleasel J., Brien J.-A., Cass A., Howard K., Peiris D., Redfern J., Salam A., Usherwood T. & Jan S. (2013) Strategies to improve adherence to medications for cardiovascular diseases in socioeconomically disadvantaged populations: a systematic review. International Journal of Cardiology 167(6), 2430–2440.
- Lehavot, K., Huh, D., Walters, K. L., King, K. M., Andrasik, M. P., & Simoni, J. M. (2011). Buffering Effects of General and Medication-Specific Social Support on the Association Between Substance Use and HIV Medication Adherence. *AIDS Patient Care And Stds*, 25(3), 181-189. doi:10.1089/apc.2010.0314.

Questions

